## LUXA 103 S360-100-28 DE-UP WH

Item no.: 1030072



## Presence and motion detectors Ceiling installation indoor

#### Description

- Passive infrared presence detector, ceiling installation as supplied or flush-mounting by means of removable springs/protection cap and enclosed mounting frame
- Rectangular detection area 360°, 28 x 5 m (140  $m^2$ ) at 3 m mounting height
- 1 channel light (relay 230 V)
- Extension of the detection area by parallel switching, a maximum of 8 detectors can be connected in parallel
- Networking with wall detector the Mura Slave possible
- Connection option for push-button for manual switching
- Operation as fully or semi-automatic possible
- One directional brightness measurement (mixed light measurement)
- Teach-in function, pulse function, test function, staircase lighting function
- Ready for operation immediately due to factory presetting
- Changes of values and settings are possible with potentiometers and with one of these optional remote controls:
- App/universal remote control the Senda B
- Service remote control theSenda P
- Optional user remote control for manual override theSenda S/theSenda B
- Restriction of the detection range possible





### Technical data

	LUXA 103 S360-100-28 DE-UP WH
Operating voltage	230 V AC
Frequency	50 Hz
Stand-by consumption	ca. 0.5 W
Light measurement	Mixed light measurement
Colour	White
Switching output	Light
Installation type	Ceiling installation
Setting range brightness	5 lx - 1000 lx
Detection angle	360°

	LUXA 103 S360-100-28 DE-UP WH
Installation height	2.5 - 3.5 m
Light switch-off delay	15 s - 30 min
Incandescent/halogen lamp load	2300 W
Inrush current	max. 500 A / 200 μs
LED lamp 2-8 W	400 W
LED lamp > 8 W	400 W
Lamp types	Incandescent/halogen lamps, fluorescent lamps, Energy saving lamps, LEDs

# LUXA 103 S360-100-28 DE-UP WH

Item no.: 1030072

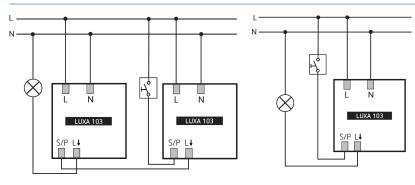


#### Technical data

	LUXA 103 S360-100-28 DE-UP WH
Detection range	140 m² (28,0 x 5 m)
Detection range	Rectangular, Rectangular, Rectangular, Rectangular,
	Rectangular, Rectangular

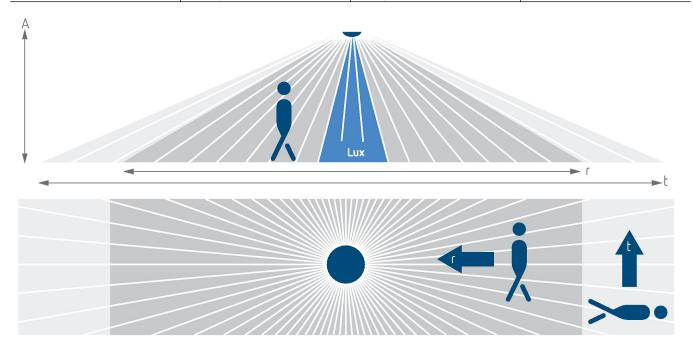
	LUXA 103 S360-100-28 DE-UP WH
Remote controlled	✓
Ambient temperature	-25°C 55°C
Type of protection	IP 54 (when fitted)

## Connection example



## Detection range for planning applications at a temperature of 21 °C

Mounting height (A)	Diagonally (T)	Head on to (R)	
2.5 m	140 m²   28 m x 5 m	70 m²   14 m x 5 m	
3 m	140 m²   28 m x 5 m	70 m²   14 m x 5 m	
3.5 m	104 m²   26 m x 4 m	60 m²   12 m x 5 m	

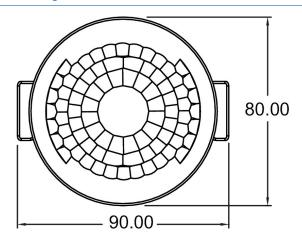


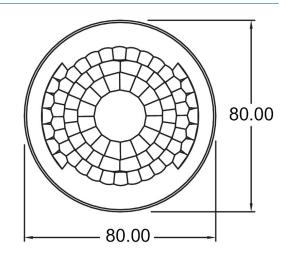
# LUXA 103 S360-100-28 DE-UP WH

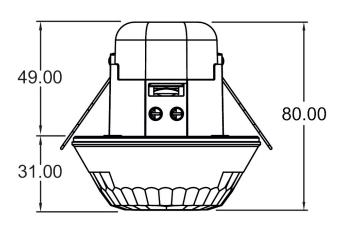
Item no.: 1030072

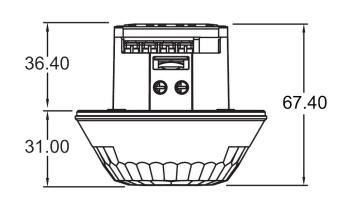


#### Scale drawings









#### Accessories

theSenda P Item no.: 9070910



theSenda S Item no.: 9070911



theSenda B Item no.: 9070985



Adapter set Switzerland Item no.: 9070842

